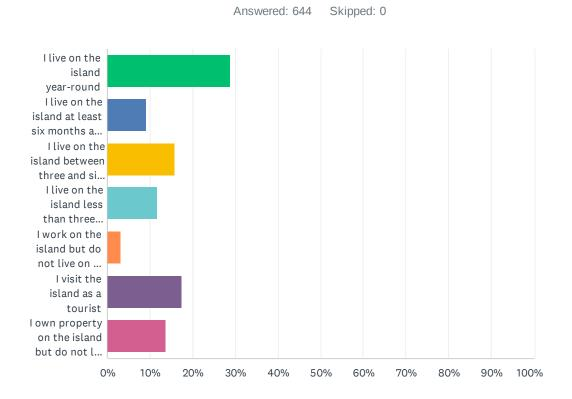
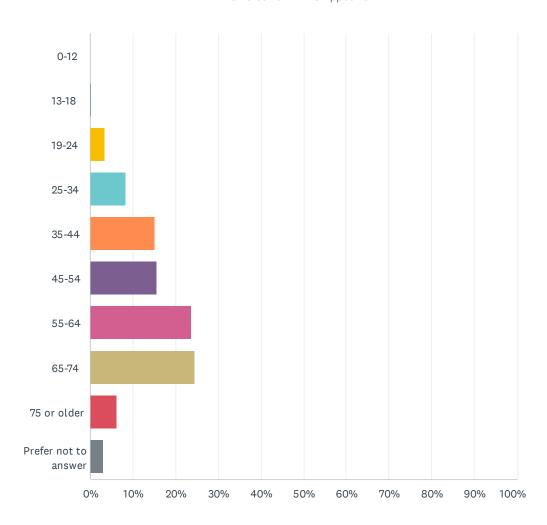
## Q1 Please share your connection to La Pointe (Check the answer that best applies:)



ANSWER CHOICES	RESPONSES	
I live on the island year-round	28.88%	186
I live on the island at least six months a year but not year-round	9.16%	59
I live on the island between three and six months a year	15.84%	102
I live on the island less than three months a year	11.80%	76
I work on the island but do not live on the island	3.11%	20
I visit the island as a tourist	17.55%	113
I own property on the island but do not live on the island	13.66%	88
TOTAL		644

### Q2 Your age:

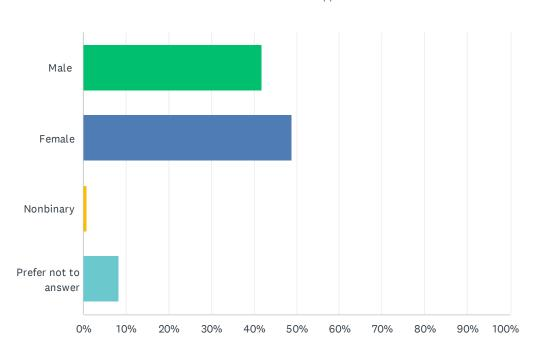
Answered: 644 Skipped: 0



ANSWER CHOICES	RESPONSES	
0-12	0.00%	0
13-18	0.31%	2
19-24	3.42%	22
25-34	8.23%	53
35-44	15.06%	97
45-54	15.53%	100
55-64	23.76%	153
65-74	24.53%	158
75 or older	6.21%	40
Prefer not to answer	2.95%	19
TOTAL		644

### Q3 Your gender identity

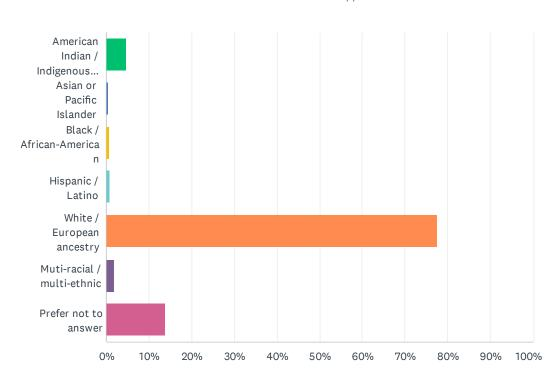




ANSWER CHOICES	RESPONSES	
Male	41.77%	269
Female	48.91%	315
Nonbinary	0.93%	6
Prefer not to answer	8.39%	54
TOTAL		644

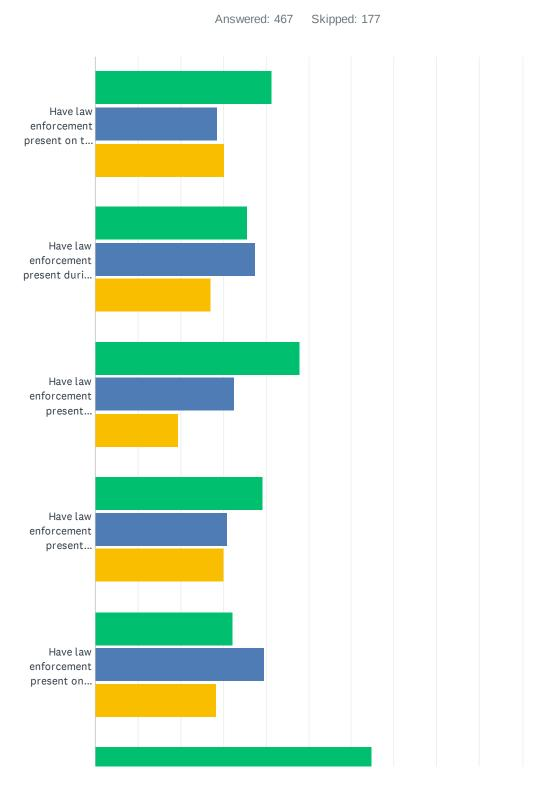
### Q4 Your racial/ethnic background:

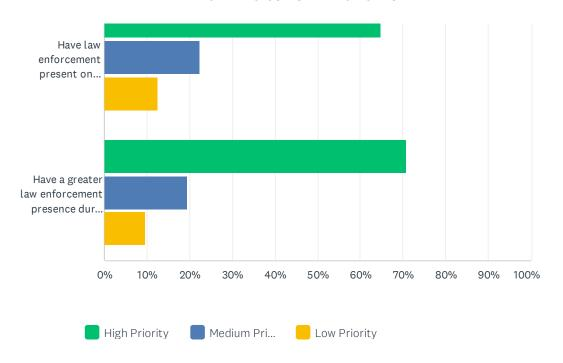




ANSWER CHOICES	RESPONSES	
American Indian / Indigenous ancestry	4.66%	30
Asian or Pacific Islander	0.47%	3
Black / African-American	0.62%	4
Hispanic / Latino	0.93%	6
White / European ancestry	77.64%	500
Muti-racial / multi-ethnic	1.86%	12
Prefer not to answer	13.82%	89
TOTAL		644

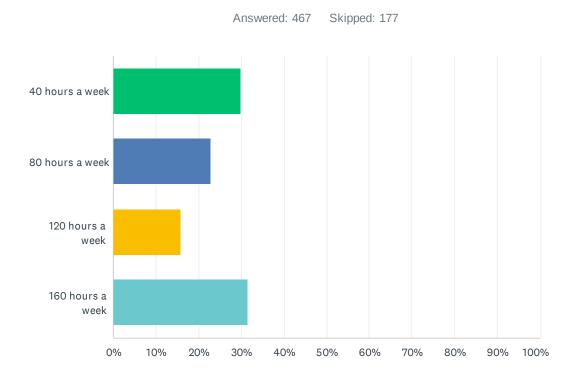
Q5 With the above context in mind, the Town Board could reduce the amount of money it spends on the La Pointe Police Department. If the Town Board reduces the level of law enforcement it provides directly, when should the Town Board make sure law enforcement is physically present on the island? Please rank each option as a high priority, medium priority, or low priority.





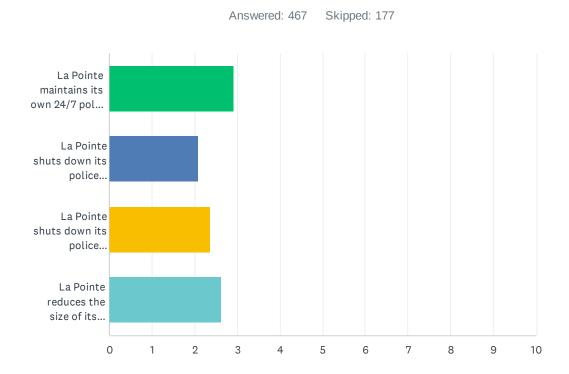
HIGH	MEDIUM	LOW	TOTAL
PRIORITY	PRIORITY	PRIORITY	
41.33%	28.48%	30.19%	467
193	133	141	
35.55%	37.47%	26.98%	467
166	175	126	
47.97%	32.55%	19.49%	467
224	152	91	
39.19%	30.84%	29.98%	467
183	144	140	
32.12%	39.61%	28.27%	467
150	185	132	
64.88%	22.48%	12.63%	467
303	105	59	
70.88%	19.49%	9.64%	467
331	91	45	
	PRIORITY  41.33%	PRIORITY         PRIORITY           41.33%         28.48%           193         133           35.55%         37.47%           166         175           47.97%         32.55%           224         152           39.19%         30.84%           183         144           32.12%         39.61%           150         185           64.88%         22.48%           303         105           70.88%         19.49%	PRIORITY         PRIORITY         PRIORITY           41.33%         28.48%         30.19%           193         133         141           35.55%         37.47%         26.98%           166         175         126           47.97%         32.55%         19.49%           224         152         91           39.19%         30.84%         29.98%           183         144         140           32.12%         39.61%         28.27%           150         185         132           64.88%         22.48%         12.63%           303         105         59           70.88%         19.49%         9.64%

Q6 If La Pointe eliminates its police department and instead pays another law enforcement agency to provide guaranteed coverage, for each 40 hours of guaranteed presence, the estimated cost is \$44.21 per \$100,000 of assessed property valuation. In your opinion, approximately how many hours a week should the Town guarantee that law enforcement is physically present on the island? Select one preferred option:



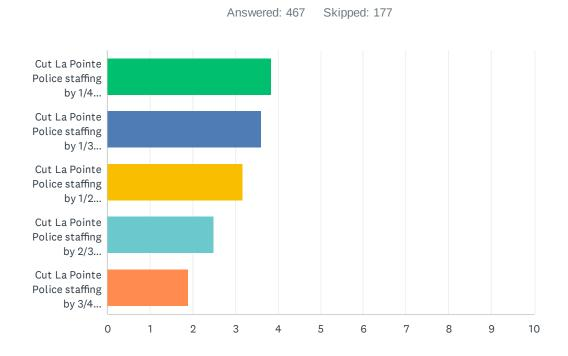
ANSWER CHOICES	RESPONSES	
40 hours a week	29.76%	139
80 hours a week	22.91%	107
120 hours a week	15.85%	74
160 hours a week	31.48%	147
TOTAL		467

Q7 With the above context in mind, please rank the following potential options. Note: In all cases, Town taxpayers must continue to pay for county law enforcement, which currently is about \$157.84 per \$100,000 of assessed property valuation. #1 is the option you prefer the most; #4 is the option you prefer the least.



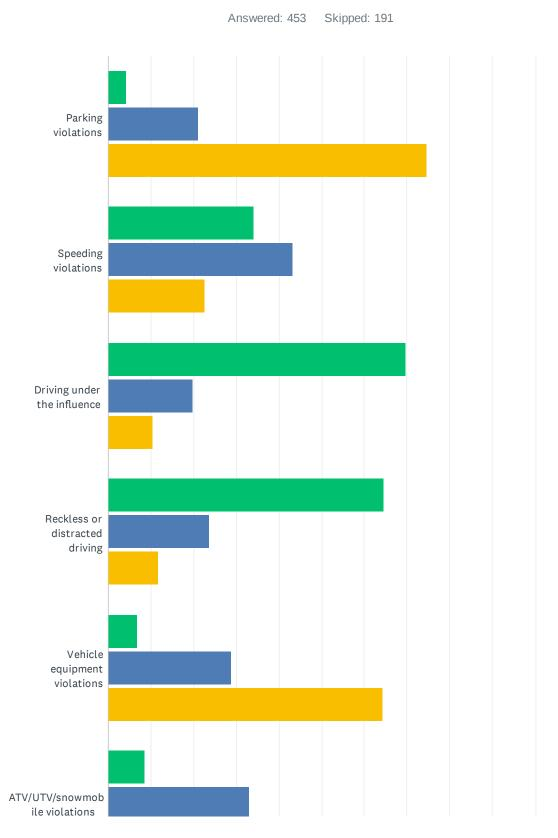
	1	2	3	4	TOTAL	SCORE
La Pointe maintains its own 24/7 police department. (Current cost: \$140.41 per \$100,000 of assessed property valuation).	50.54% 236	14.35% 67	11.99% 56	23.13% 108	467	2.92
La Pointe shuts down its police department and relies entirely on the county sheriff's department for law enforcement. (Estimated property tax reduction: \$140.41 per \$100,000 of assessed property valuation.)	18.20% 85	17.13% 80	20.13% 94	44.54% 208	467	2.09
La Pointe shuts down its police department, relies partially on the county sheriff's department for law enforcement, and contracts with another law enforcement agency to provide a guaranteed presence on the island. (Estimated cost for every 40 hours of contracted coverage: \$44.21 per \$100,000 of assessed property valuation.)	9.42% 44	31.91% 149	44.33% 207	14.35% 67	467	2.36
La Pointe reduces the size of its police department. Instead of providing 24/7 coverage, the Town relies on La Pointe Police during some shifts and relies on county sheriff's deputies during other shifts. (Estimated cost for each full-time equivalent La Pointe officer: \$46.80 per \$100,000 of assessed property valuation.)	21.84% 102	36.62% 171	23.55% 110	17.99% 84	467	2.62

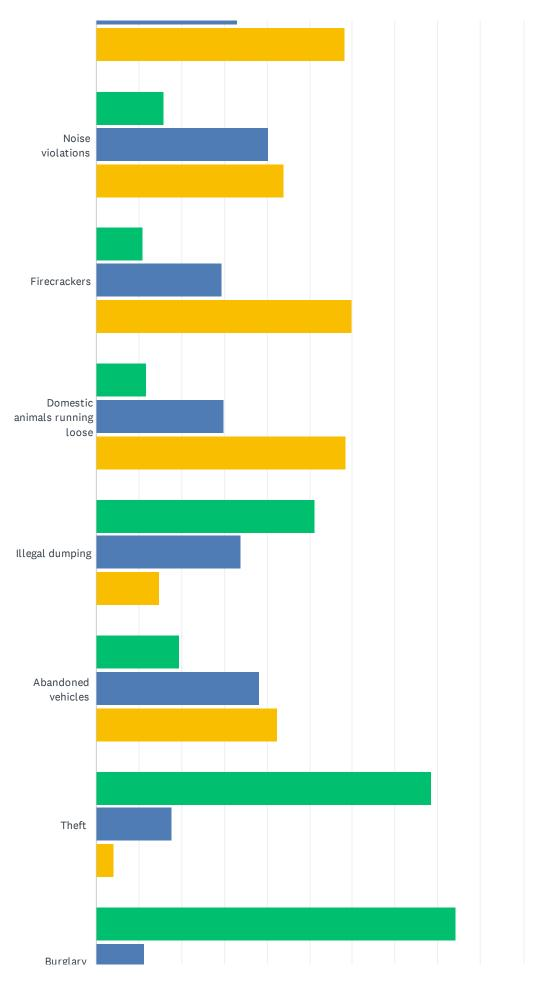
Q8 If La Pointe reduces the size of its police department, how much should La Pointe cut back? (Cutting back means some shifts will be covered by La Pointe Police stationed on the island, while other shifts will be covered by county sheriff's deputies from the mainland.) #1 is the option you prefer the most; #5 is the option you prefer the least.

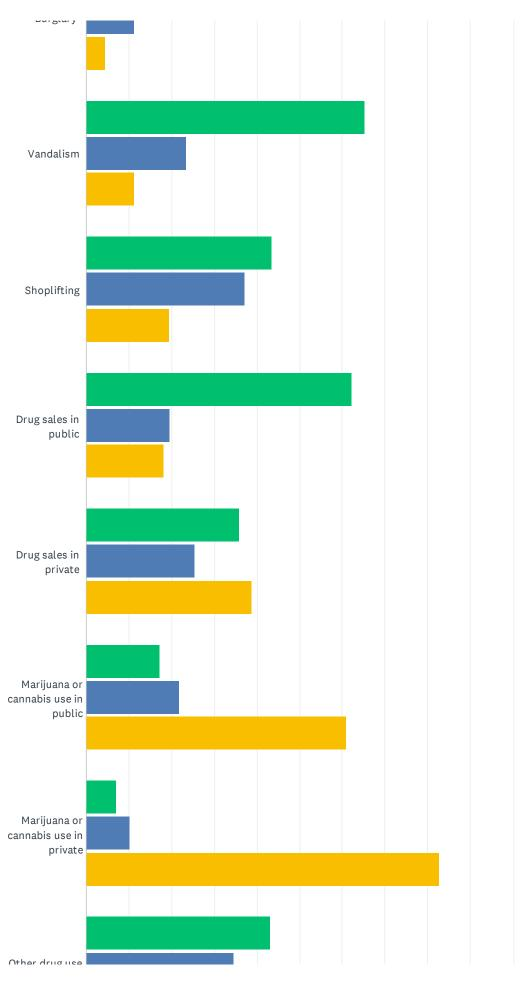


	1	2	3	4	5	TOTAL	SCORE
Cut La Pointe Police staffing by 1/4 (estimated savings: \$35.11 per \$100,000 of assessed property valuation)	60.17% 281	8.99% 42	7.07% 33	1.93% 9	21.84% 102	467	3.84
Cut La Pointe Police staffing by 1/3 (estimated savings: \$46.34 per \$100,000 of assessed property valuation)	10.49% 49	61.67% 288	7.71% 36	18.63% 87	1.50% 7	467	3.61
Cut La Pointe Police staffing by 1/2 (estimated savings: \$70.21 per \$100,000 of assessed property valuation)	8.57% 40	7.07% 33	77.73% 363	6.21% 29	0.43%	467	3.17
Cut La Pointe Police staffing by 2/3 (estimated savings: \$93.66 per \$100,000 of assessed property valuation)	2.36%	19.70% 92	5.57% 26	68.95% 322	3.43% 16	467	2.49
Cut La Pointe Police staffing by 3/4 (estimated savings: \$105.32 per \$100,000 of assessed property valuation)	18.42% 86	2.57% 12	1.93%	4.28% 20	72.81% 340	467	1.90

Q9 Here are law enforcement activities to which La Pointe Police can devote enforcement time, effort, and resources. For each activity, do you believe enforcement should be a high priority, a medium priority, or a low priority?



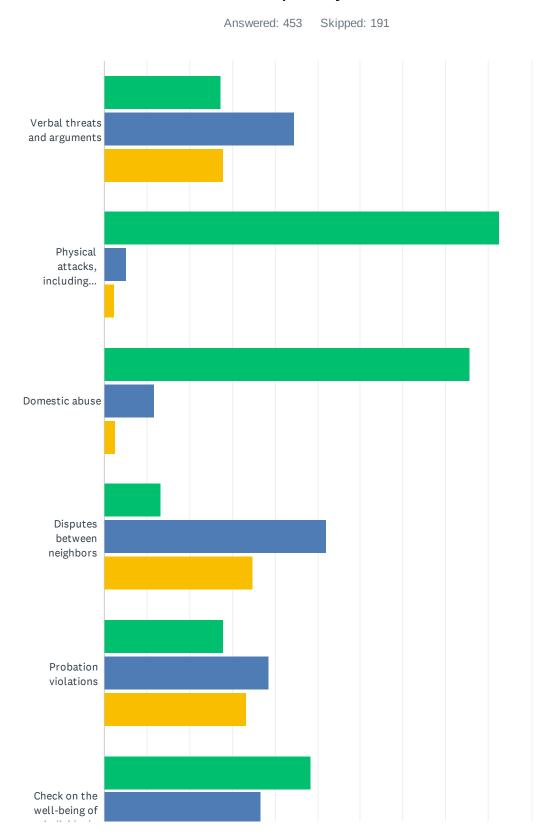


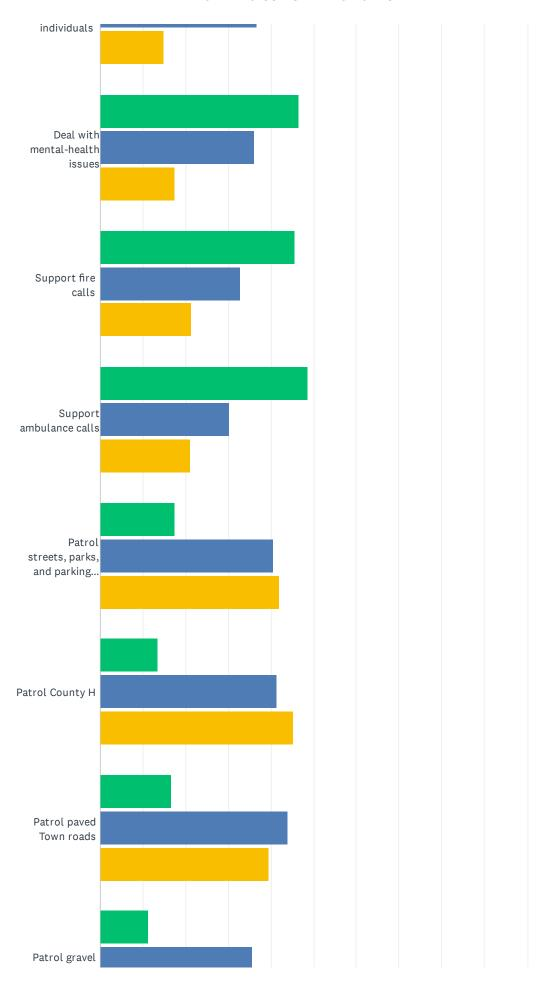


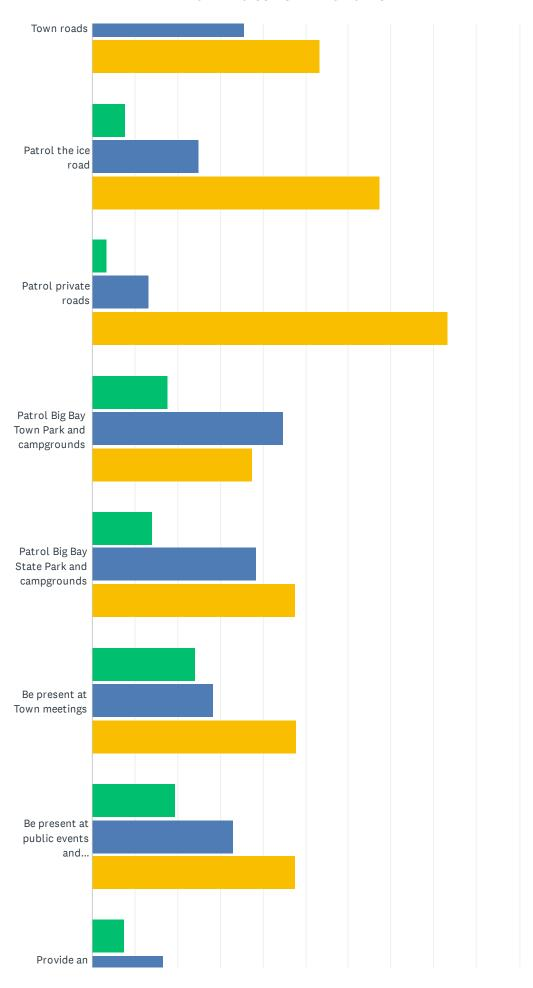


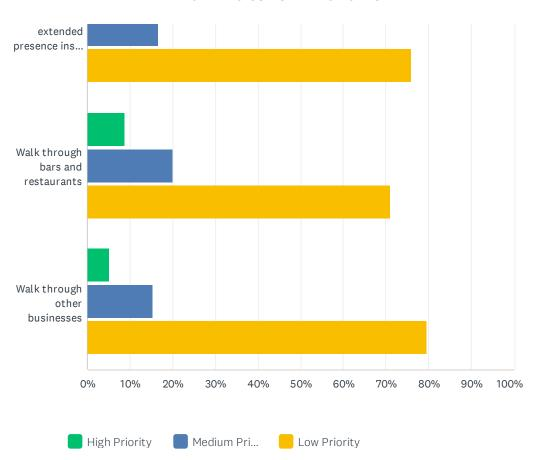
	HIGH PRIORITY	MEDIUM PRIORITY	LOW PRIORITY	TOTAL
Parking violations	4.19% 19	21.19% 96	74.61% 338	453
Speeding violations	34.22% 155	43.27% 196	22.52% 102	453
Driving under the influence	69.76%	19.87% 90	10.38% 47	453
Reckless or distracted driving	64.68% 293	23.62% 107	11.70% 53	453
Vehicle equipment violations	6.84%	28.70% 130	64.46% 292	453
ATV/UTV/snowmobile violations	8.61%	33.11% 150	58.28% 264	453
Noise violations	15.67%	40.40%	43.93%	453
Firecrackers	10.82%	29.36%	59.82% 271	453
Domestic animals running loose	11.70%	29.80%	58.50%	453
Illegal dumping	51.21% 232	34.00% 154	14.79% 67	453
Abandoned vehicles	19.43%	38.19%	42.38%	
Theft	78.37%	17.66%	3.97%	453
Burglary	355 84.33%	11.26%	4.42%	453
Vandalism	65.34%	23.40%	11.26%	453
Shoplifting	296	37.09%	19.43%	453
Drug sales in public	62.25%	19.65%	18.10%	453
	282	89	82	453
Drug sales in private	35.76% 162	25.39% 115	38.85% 176	453
Marijuana or cannabis use in public	17.22% 78	21.85%	60.93% 276	453
Marijuana or cannabis use in private	7.06%	10.15% 46	82.78% 375	453
Other drug use in public	43.05% 195	34.44% 156	22.52% 102	453
Other drug use in private	16.11% 73	26.27% 119	57.62% 261	453

Q10 Here are more law enforcement activities to which La Pointe Police can devote enforcement time, effort, and resources. For each activity, do you believe enforcement should be a high priority, a medium priority, or a low priority?



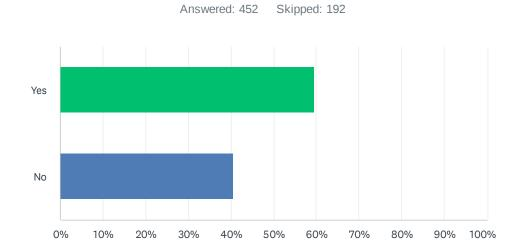






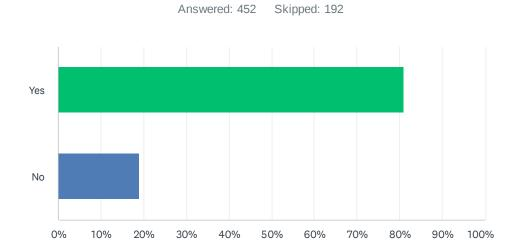
	HIGH PRIORITY	MEDIUM PRIORITY	LOW PRIORITY	TOTAL
Verbal threats and arguments	27.37% 124	44.59% 202	28.04% 127	453
Physical attacks, including sexual assault	92.49% 419	5.08% 23	2.43% 11	453
Domestic abuse	85.65% 388	11.70% 53	2.65% 12	453
Disputes between neighbors	13.25% 60	52.10% 236	34.66% 157	453
Probation violations	28.04% 127	38.63% 175	33.33% 151	453
Check on the well-being of individuals	48.34% 219	36.64% 166	15.01% 68	453
Deal with mental-health issues	46.58% 211	35.98% 163	17.44% 79	453
Support fire calls	45.70% 207	32.89% 149	21.41% 97	453
Support ambulance calls	48.57% 220	30.24% 137	21.19% 96	453
Patrol streets, parks, and parking lots "in town"	17.44% 79	40.62% 184	41.94% 190	453
Patrol County H	13.47% 61	41.28% 187	45.25% 205	453
Patrol paved Town roads	16.56% 75	43.93% 199	39.51% 179	453
Patrol gravel Town roads	11.26% 51	35.54% 161	53.20% 241	453
Patrol the ice road	7.73%	24.94% 113	67.33% 305	453
Patrol private roads	3.31% 15	13.25%	83.44% 378	453
Patrol Big Bay Town Park and campgrounds	17.66% 80	44.81% 203	37.53% 170	453
Patrol Big Bay State Park and campgrounds	14.13% 64	38.41% 174	47.46% 215	453
Be present at Town meetings	24.06% 109	28.26% 128	47.68% 216	453
Be present at public events and presentations	19.43% 88	33.11% 150	47.46% 215	453
Provide an extended presence inside bars and restaurants	7.51% 34	16.56% 75	75.94% 344	453
Walk through bars and restaurants	8.83% 40	20.09% 91	71.08% 322	453
Walk through other businesses	5.08%	15.45% 70	79.47% 360	453

## Q11 From what you can tell, La Pointe Police treat year-round residents, seasonal residents, and tourists the same.



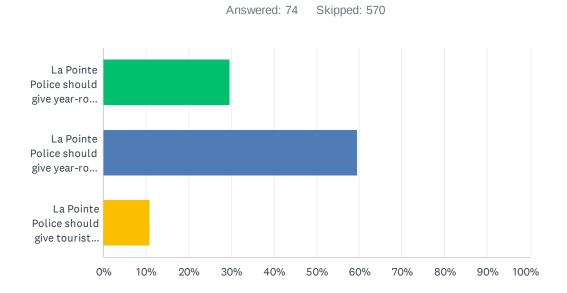
ANSWER CHOICES	RESPONSES	
Yes	59.51%	269
No	40.49%	183
TOTAL		452

# Q12 In your opinion, should La Pointe Police treat year-round residents, seasonal residents, and tourists the same?



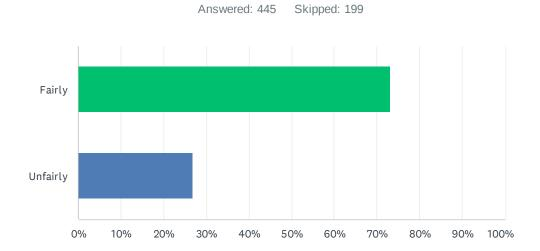
ANSWER CHOICES	RESPONSES	
Yes	80.97%	366
No	19.03%	86
TOTAL		452

## Q13 In your opinion, in what ways should La Pointe Police treat year-round residents, seasonal residents, and tourists differently?



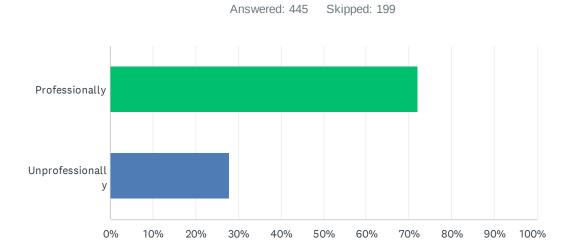
ANSWER CHOICES	RESPONS	ES
La Pointe Police should give year-round residents breaks that they do not give seasonal residents and tourists.	29.73%	22
La Pointe Police should give year-round and seasonal residents breaks that they do not give tourists.	59.46%	44
La Pointe Police should give tourists breaks that they do not give year-round and seasonal residents.	10.81%	8
TOTAL		74

### Q14 From what you can tell, La Pointe Police treat people:



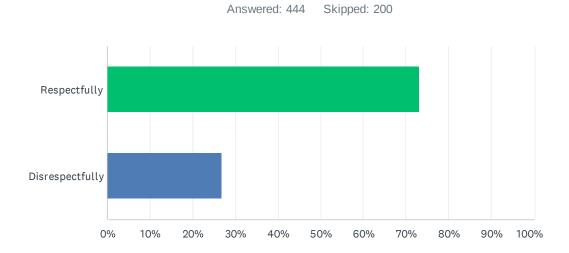
ANSWER CHOICES	RESPONSES	
Fairly	73.03%	325
Unfairly	26.97%	120
TOTAL		445

### Q15 From what you can tell, La Pointe Police treat people:



ANSWER CHOICES	RESPONSES	
Professionally	72.13%	321
Unprofessionally	27.87%	124
TOTAL		445

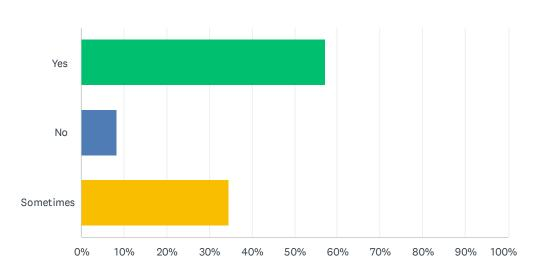
### Q16 From what you can tell, La Pointe Police treat people:



ANSWER CHOICES	RESPONSES	
Respectfully	73.20%	325
Disrespectfully	26.80%	119
TOTAL		444

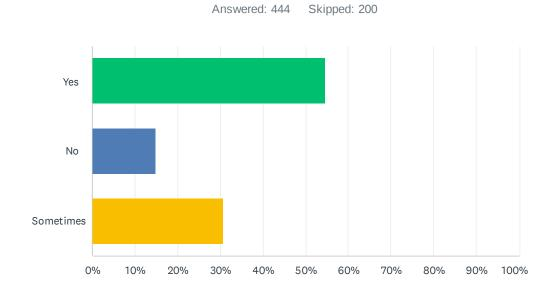
### Q17 From what you can tell, La Pointe Police are responsive to community members.





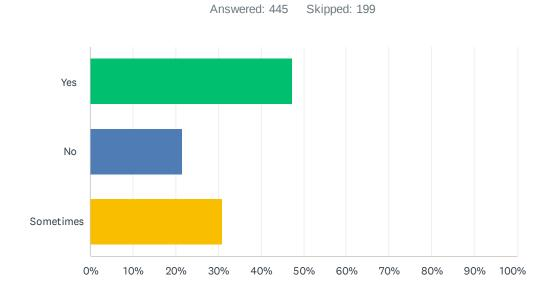
ANSWER CHOICES	RESPONSES	
Yes	57.14%	252
No	8.39%	37
Sometimes	34.47%	152
TOTAL		441

### Q18 From what you can tell, La Pointe Police are competent at their job.



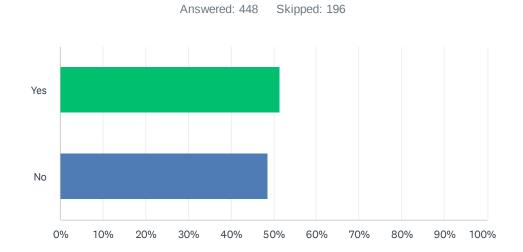
ANSWER CHOICES	RESPONSES	
Yes	54.50%	242
No	14.86%	66
Sometimes	30.63%	136
TOTAL		444

# Q19 From what you can tell, La Pointe Police reflect the community's values and priorities.



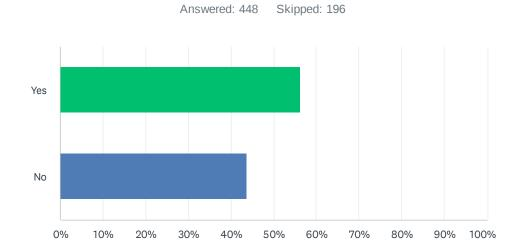
ANSWER CHOICES	RESPONSES	
Yes	47.42%	211
No	21.57%	96
Sometimes	31.01%	138
TOTAL		445

# Q20 La Pointe Police patrol primarily in a vehicle. If staffing and time allow, should they patrol more on foot?



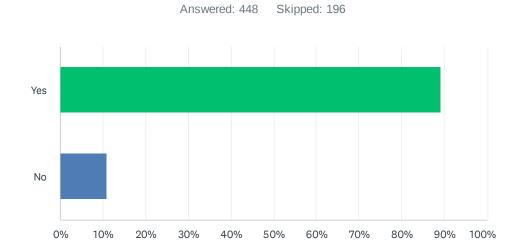
ANSWER CHOICES	RESPONSES	
Yes	51.34%	230
No	48.66%	218
TOTAL		448

# Q21 La Pointe Police patrol primarily in a vehicle. If staffing and time allow, should they patrol more on bicycle?



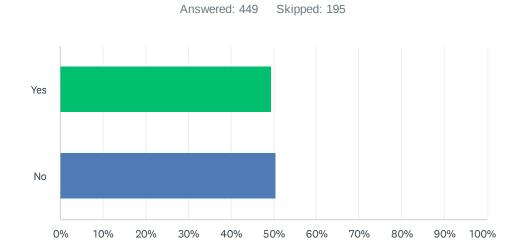
ANSWER CHOICES	RESPONSES	
Yes	56.25%	252
No	43.75%	196
TOTAL		448

## Q22 In your opinion, is it important for residents to know their police officers and for police officers to know residents?



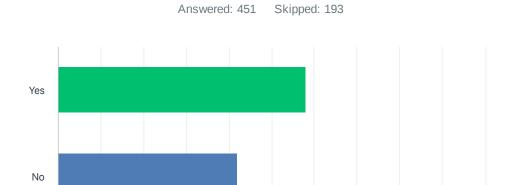
ANSWER CHOICES	RESPONSES	
Yes	89.06%	399
No	10.94%	49
TOTAL		448

### Q23 Do you personally know a La Pointe police officer?



ANSWER CHOICES	RESPONSES	
Yes	49.44%	222
No	50.56%	227
TOTAL		449

# Q24 Have you or someone in your household had an interaction with La Pointe Police in the past three (3) years?



50%

60%

70%

80%

90% 100%

ANSWER CHOICES	RESPONSES	
Yes	58.09%	262
No	41.91%	189
TOTAL		451

0%

10%

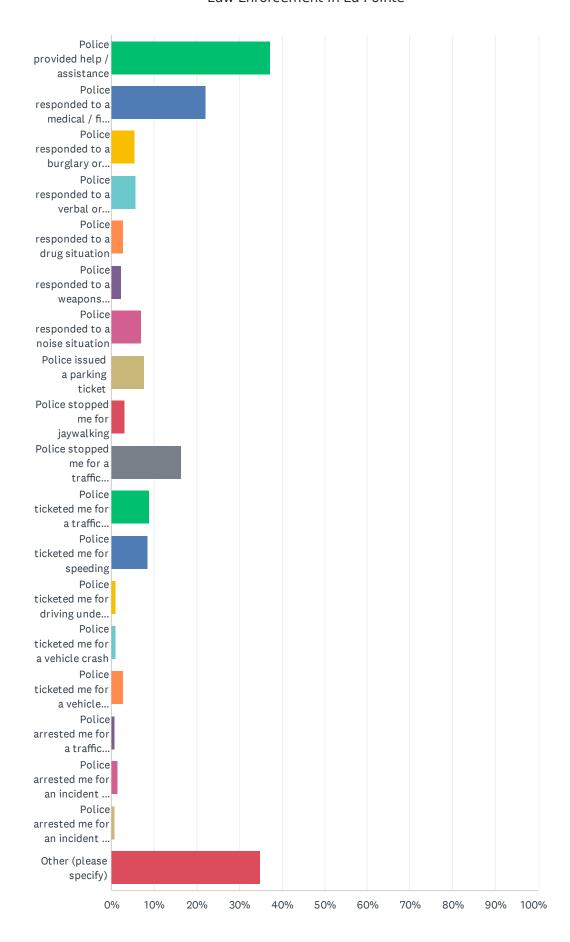
20%

30%

40%

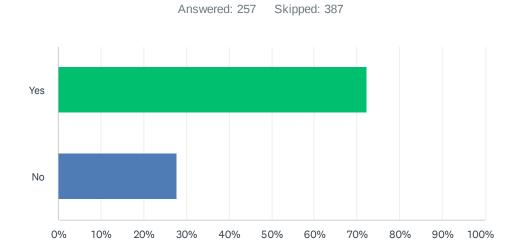
# Q25 Please identify the type of interaction you had with La Pointe Police (check all that apply):

Answered: 257 Skipped: 387



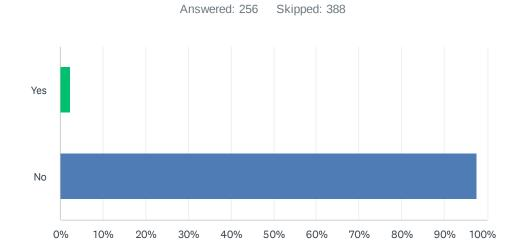
ANSWER CHOICES	RESPONSES	RESPONSES	
Police provided help / assistance	37.35%	96	
Police responded to a medical / fire emergency	22.18%	57	
Police responded to a burglary or theft	5.45%	14	
Police responded to a verbal or physical confrontation	5.84%	15	
Police responded to a drug situation	2.72%	7	
Police responded to a weapons situation	2.33%	6	
Police responded to a noise situation	7.00%	18	
Police issued a parking ticket	7.78%	20	
Police stopped me for jaywalking	3.11%	8	
Police stopped me for a traffic incident	16.34%	42	
Police ticketed me for a traffic violation	8.95%	23	
Police ticketed me for speeding	8.56%	22	
Police ticketed me for driving under the influence	1.17%	3	
Police ticketed me for a vehicle crash	1.17%	3	
Police ticketed me for a vehicle equipment violation	2.72%	7	
Police arrested me for a traffic incident	0.78%	2	
Police arrested me for an incident at a private residence	1.56%	4	
Police arrested me for an incident at a business or other public place	0.78%	2	
Other (please specify)	35.02%	90	
Total Respondents: 257			

# Q26 In your interactions with La Pointe Police, did the officer sufficiently explain his actions and procedures?



ANSWER CHOICES	RESPONSES	
Yes	72.37%	186
No	27.63%	71
TOTAL		257

# Q27 After your interactions with La Pointe Police, did you file a written complaint?



ANSWER CHOICES	RESPONSES	
Yes	2.34%	6
No	97.66%	250
TOTAL		256

### Q28 Other comments about law enforcement on Madeline Island:

Answered: 257 Skipped: 387